

Novi, MI

Key Findings 2016



Leaders at the Core of Better Communities

The NCS is presented by NRC in collaboration with ICMA

About The NCS

- Community Livability
 - Community Characteristics
 - Governance
 - Participation



Facets of Community Livability

Safety

Mobility

Quality of Community Overall

Economy

Recreation and Wellness

Natural Environment

Built Environment Education and Enrichment

Community Engagement

The NCS & Novi

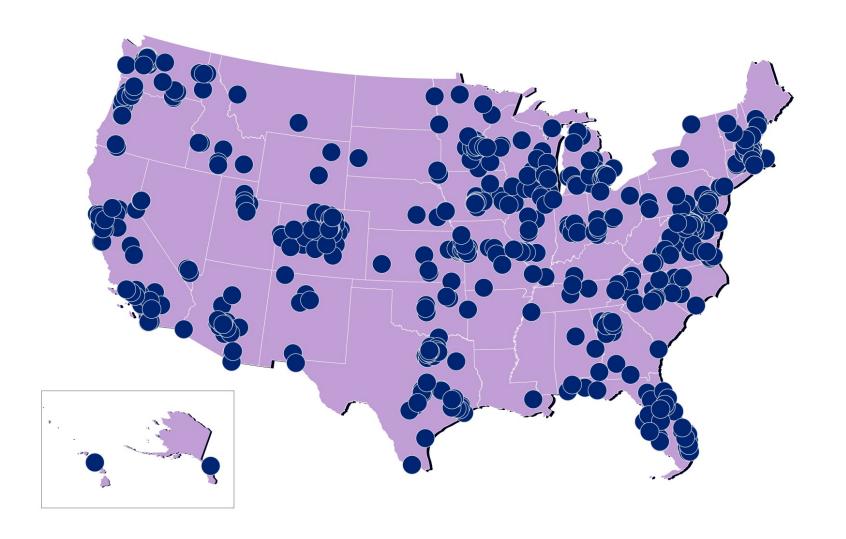
- Participant in The NCS since 2006
 - **2006**, 2008, 2010, 2012, 2014, 2016
- Random scientific sample of 1,500 households
 - 374returned surveys; 26% response rate
 - ±5% margin of error

Custom Demographic comparisons

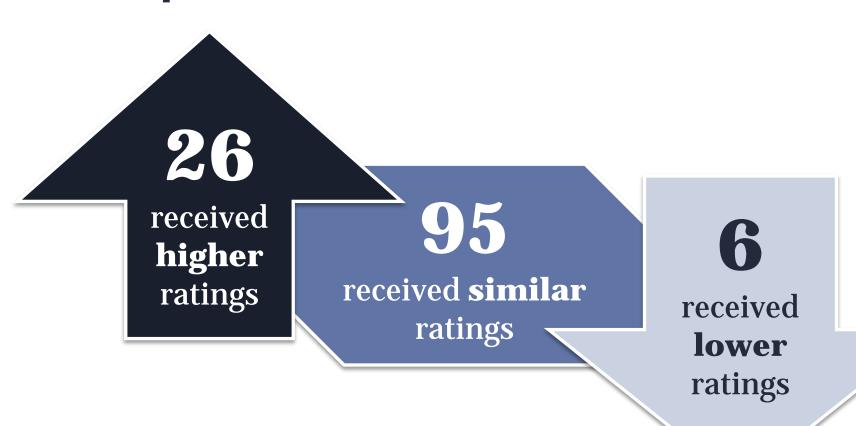
Online option

Presentation

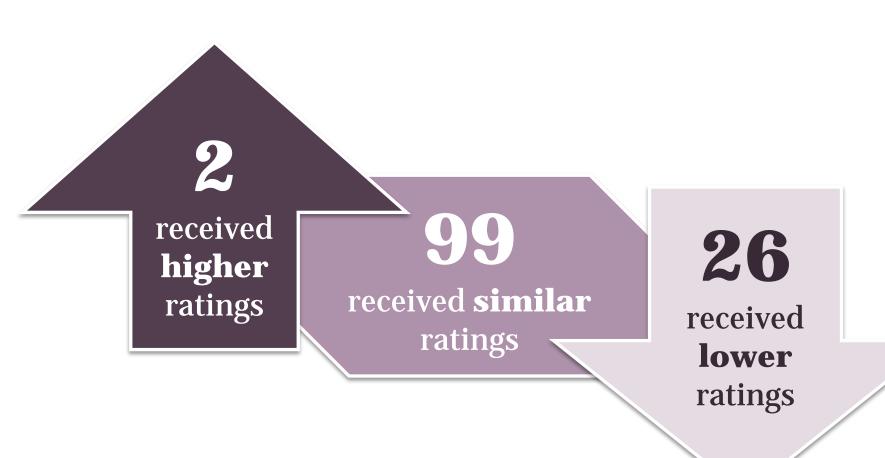
National Benchmark Comparisons



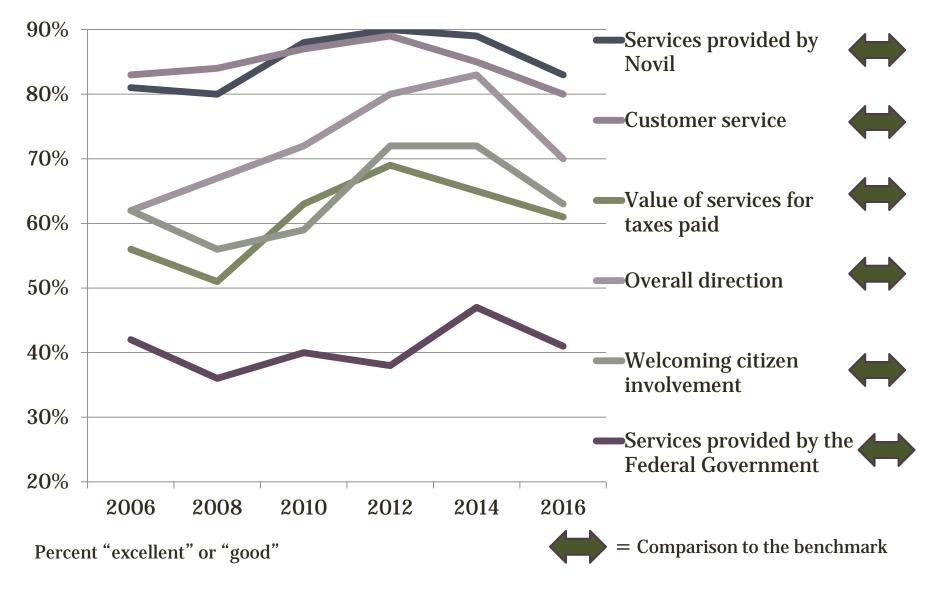
2016 National Benchmark Comparisons



2016 Ratings Compared to 2014



Public Trust



2016 Governance Ratings

Highest

Ambulance/EMS

Fire services

Public libraries

Fire prevention

Police services

Crime prevention

Lowest

Street repair

Traffic signal timing

Open space

Land use, planning and zoning

Street cleaning

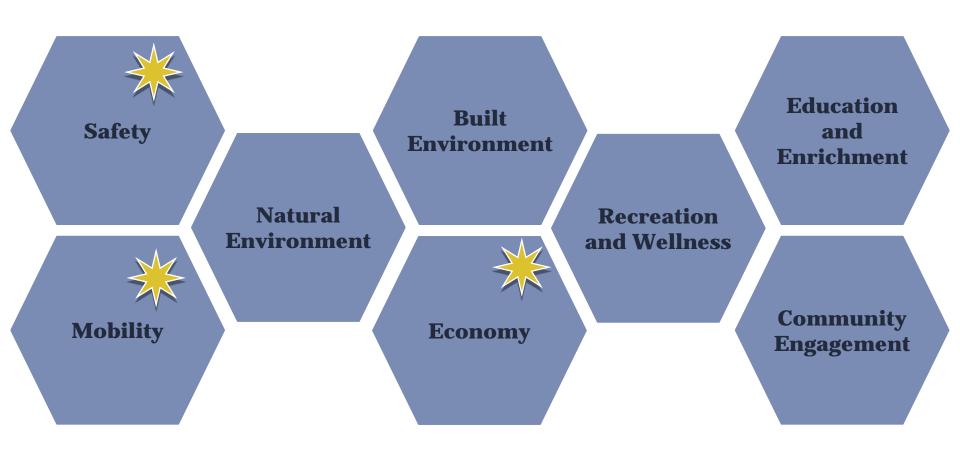
Street lighting

Cable TV

Key Focus Areas

Legend

- Higher than national benchmark
- Similar to national benchmark
- Lower than national benchmark
- * Most important





Residents continue to enjoy exceptional quality of life

Exceptional Quality of Life

9 in 10 excellent or good

Quality of life

Overall image

Place to live

Place to raise kids



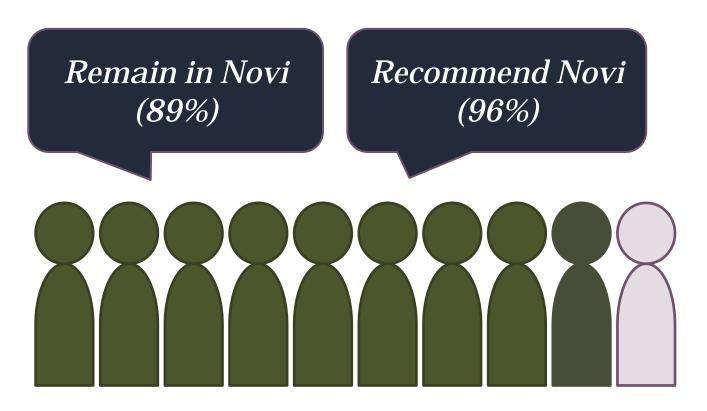
Quality of Life Trends

Overall quality of life
Place to retire

2014

2006

Quality of Life



Percent very likely or somewhat likely



Residents value Safety



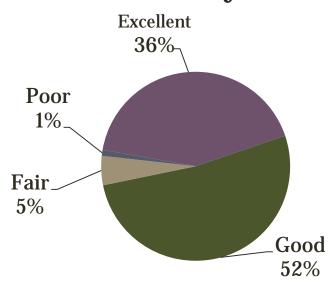
Feelings of Safety



■ Percent very or somewhat safe

Similar to the National and custom benchmarks

Overall Feeling of Safety



Safety Services

Fire


EMS

Police

Crime prevention


Fire prevention



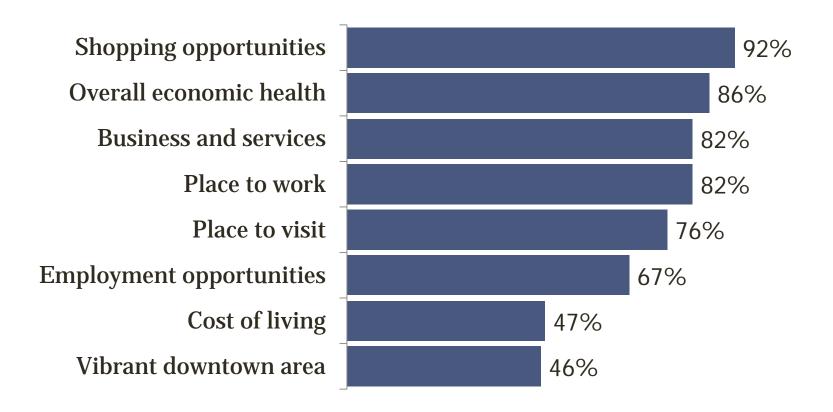




The Economy is strong and important



Aspects of Economy



Percent excellent or good

Economy Ratings Increased

Employment opportunities

Place to work

Economic development

Personal economic outlook



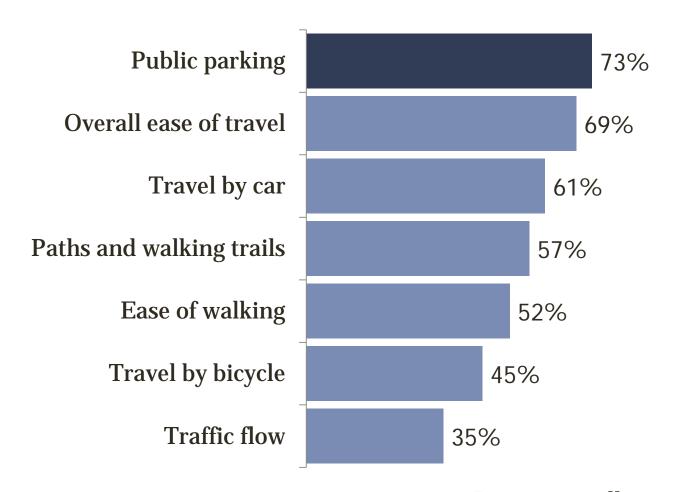
Higher



Mobility is a top priority with room for improvement



Aspects of Mobility



Comparison to national benchmark:

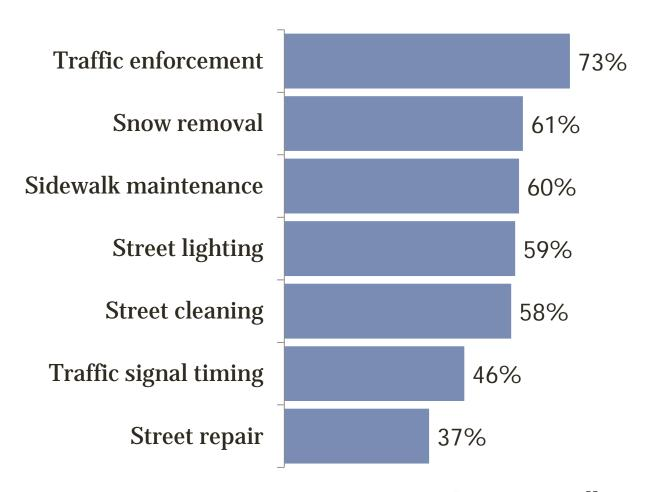
_ower

Similar

Higher

Percent excellent or good

Mobility Services



Comparison to national benchmark:

_bwer

■ Higher ■ Similar

Percent excellent or good

Special Topics

City Priorities

Annual investments in municipal infrastructure

Annual investments in facilities and equipment for police and fire

Promote and maintain an attractive community

Preserve natural areas

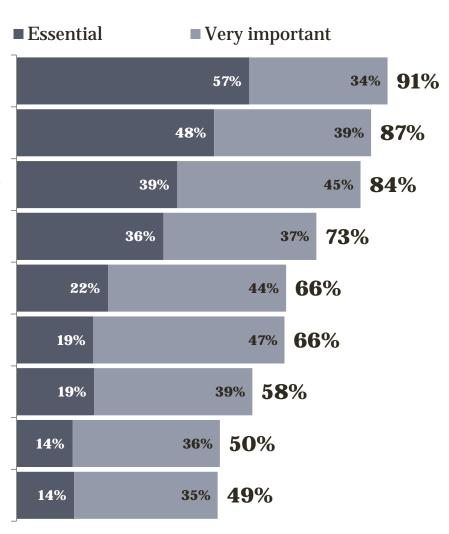
Work cooperatively with neighboring communities, school districts and other public entities

Annual investments in parks and recreation/cultural facilities

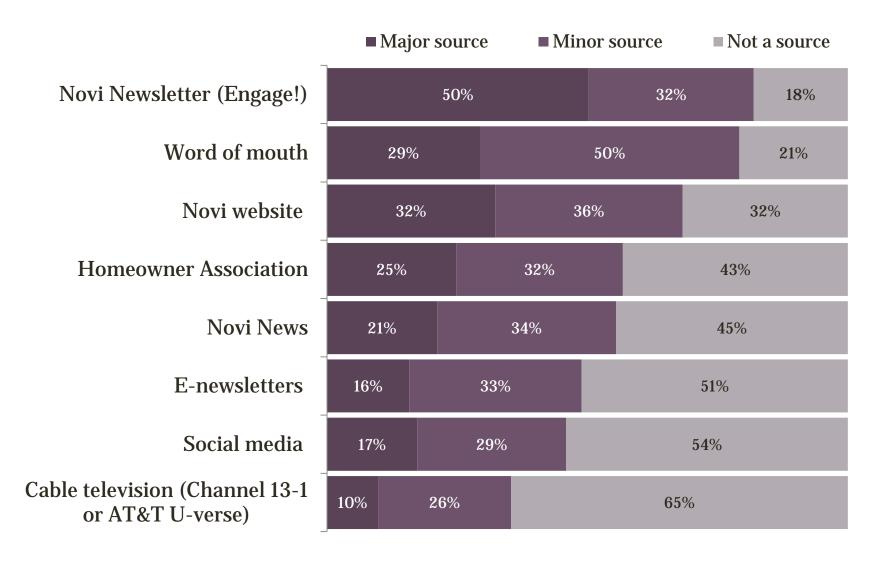
Promote services and programs for seniors

Add new and enhance existing services to address Novi's changing demographics

Expand and enhance recreational and cultural programs



Information Sources



Conclusions

- Residents continue to enjoy an exceptional quality of life
- Residents value Safety
- The Economy continues to be a strong and important community feature
- Mobility identified as a top priority and shows room for improvement

Questions?



Thank you!

National Research Center, Inc.

2955 Valmont Road Suite 300 Boulder, CO 80301 303-444-7863 • nrc@n-r-c.com www.n-r-c.com

