

Novi, MI

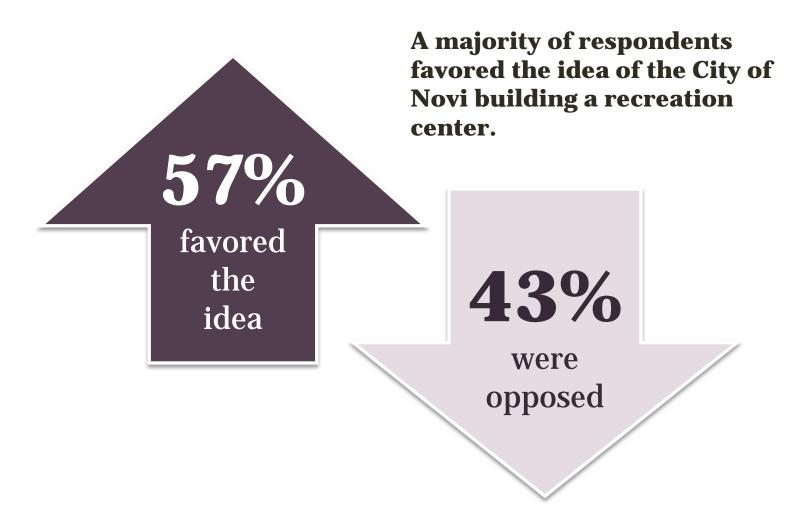
Resident Recreation Survey Key Findings 2020



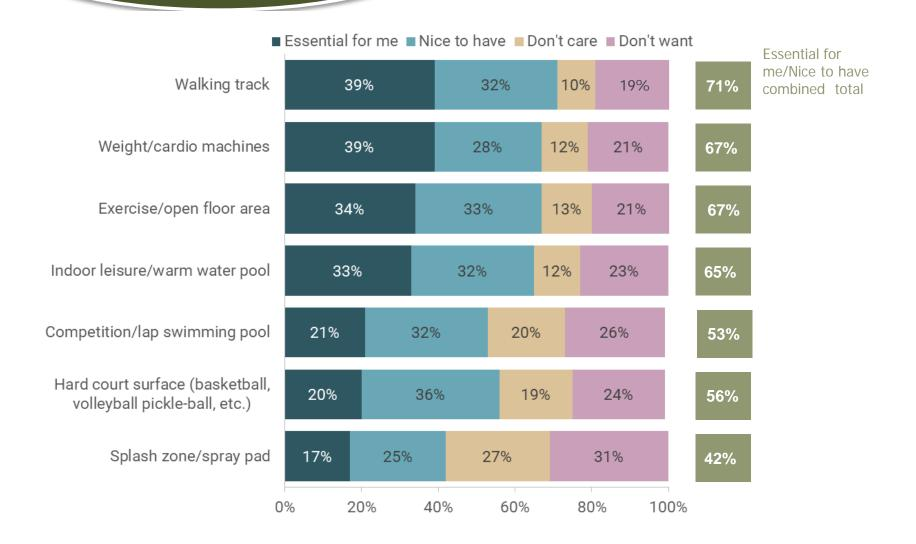
The NRC & Novi

- Participant in The NCS since 2006
 - **2006**, 2008, 2010, 2012, 2014, 2016, 2018
 - Random scientific sample of 1,600 households
 - 417 completed surveys; 27% response rate
 - ±5% margin of error
- Resident Recreation Survey
 - **2020**
 - Random scientific sample of 5,000 households
 - 1,269 completed surveys; 26% response rate
 - ±2.8% margin of error

Key Findings

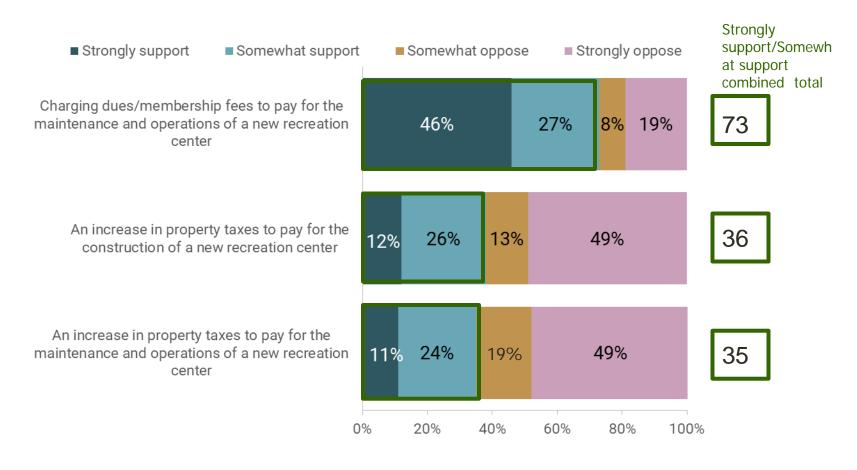


Most popular options for inclusion if a new recreation center was built

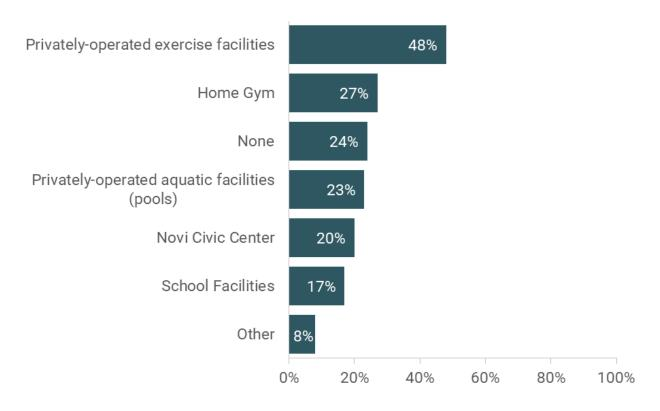


孠

Support or opposition to various funding mechanisms



Respondents who report utilizing various indoor recreation facilities



Observations

- The majority of residents do not support a tax increase for construction nor maintenance/operating cost of a new City Recreation Center.
- Novi residents currently have and are utilizing multiple opportunities for fitness and recreation.
- Residents who want to pay monthly membership fees for indoor recreation do so to private organizations for most popular options listed for inclusion.

Discussion